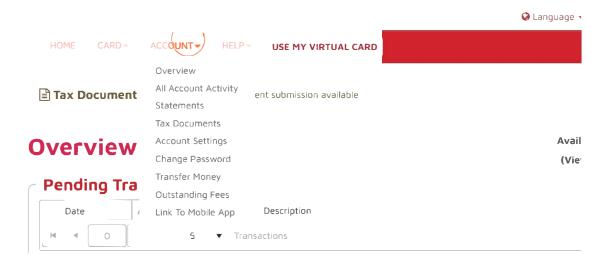


Transfering Funds to Your Bank Account

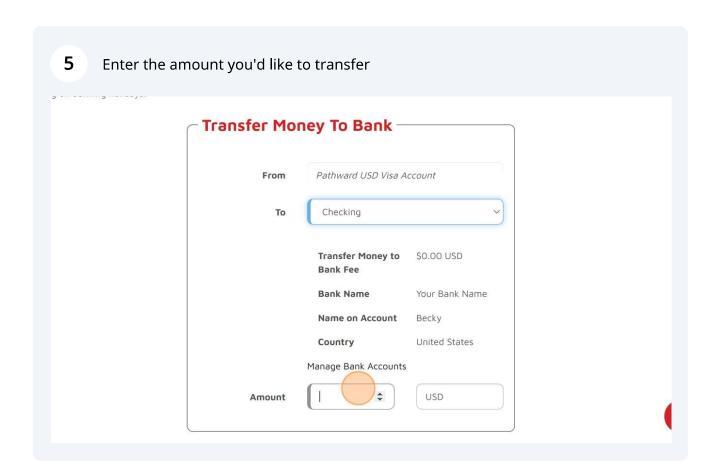
- 1 Login to your PayQuicker Portal at https://rubyribbon.mypayquicker.com/
- 2 Hover over "ACCOUNT"

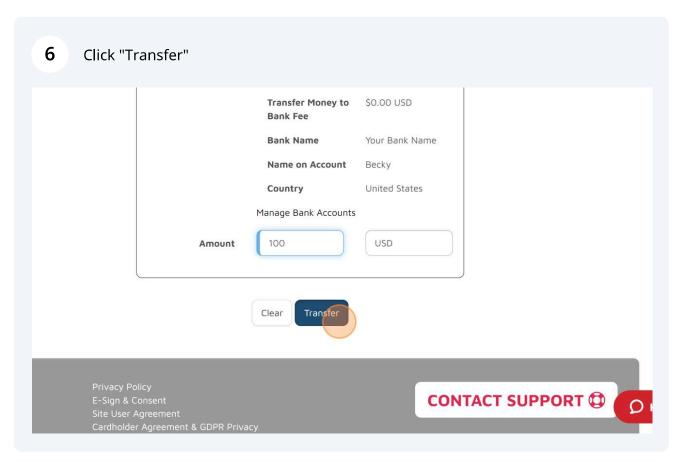
RUBY RIBBON



3 Click "Transfer to Your Bank" HOME CARD ▼ HELP ▼ **USE MY VIRTUAL CARD** Overview All Account Activity Tax Document ent submission available Statements Tax Documents Account Settings Available I **Overview** Change Password (View in a Transfer Money Add a Bank Account **Pending Tra** Outstanding Fees Transfer to Your Bank Date Link To Mobile App Transfer from Your Bank 5 Transactions Show All Activity Show All F **Recent Transactions** Date Amount Description

4 Click this dropdown to select the bank account you'd like to transfer to. ney To Bank 🛍 🏛 Available Balance: \$0.00 USD (View in another currency?) -Ribbon account to a bank account of your choice. Transfers can take anywhere from 3-7 business days to complete **Transfer Money To Bank** From Pathward USD Visa Account Checking To Transfer Money to \$0.00 USD Bank Fee Bank Name Your Bank Name Name on Account Becky United States Country Manage Bank Accounts





Verify the information is correct, then click "Submit". Stylists have 1 free transfer per month, after that the transfer fee is 1% (\$2 min/\$5 max).

Transfer Money to Bank Fee:

Transferred From: Pathward USD Visa Account

Transferred To: Checking

Privacy Policy
E-Sign & Consent
Site User Agreement
Cordholder Agreement & GDPR Privacy